CRASH PROTECTION SERIES CRR

PRODUCT ADVANTAGES



Adjustable triggering sensitivity

By controlling the air pressure, you can optimally match the sensitivity to your application.

Integrated sensors

If there is a collision, the integrated sensor gives a signal to the control system to trigger an emergency stop.

Automated reset

After an emergency stop, you can reset the collision protection from a safe distance. This is an advantage primarily when entering the system is undesirable, dangerous or is possible only with difficulty.

► THE BEST PRODUCT FOR YOUR APPLICATION



Our products welcome the challenge!

Extreme conditions, all over the world—our tried and tested components and systems give you endless possibilities. Find the best product for your specific use: www.zimmer-group.com

BENEFITS IN DETAIL



1 Robot connecting flange

- partial mounting circle in accordance with EN ISO 9409-1

2 Piston position sensing

- The sensor generates a signal that can be evaluated to recognize an overload.
- Magnetic field sensor included in delivery

3 Drive

- single-acting pneumatic cylinder
- response sensitivity adjustable via operating pressure
- with integrated spring

4 Overload recognition and compensation

- In Z direction
- Tilting in horizontal direction
- Rotation around the Z-axis

5 Connecting flange

- partial mounting circle in accordance with EN ISO 9409-1

6 Reset

- Pistons are used to move the connecting flange to its initial position.

► TECHNICAL DATA

| | Connecting flange according EN ISO 9409-1 | Z-axis deviation | Repetition accuracy axial +/- |
|-------------------|---|------------------|-------------------------------|
| Installation size | | [mm] | [mm] |
| CRR40 | TK 40 | 8 | 0.01 |
| CRR50 | TK 50 | 12 | 0.01 |
| CRR63 | TK 63 | 15 | 0.01 |

► FURTHER INFORMATION IS AVAILABLE ONLINE



All information just a click away at: www.zimmer-group.com. Find data, illustrations, 3D models and operating instructions for your installation size using the order number for your desired product. Quick, clear and always up-to-date.

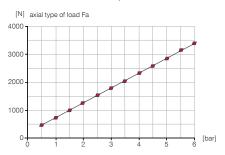
CRASH PROTECTION INSTALLATION SIZE CRR63

▶ PRODUCT SPECIFICATIONS



Air pressurization

shows force and moments vs pressure

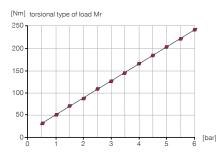


Forces and moments

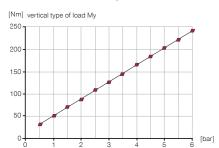
See diagram for max. forces and torques



Air pressurization



Air pressurization



► INCLUDED IN DELIVERY



Magnetic field sensor straight, cable 0.3 m - M8 connector

MFS02-S-KHC-P1-PNP

> RECOMMENDED ACCESSORIES



ENERGY SUPPLY



CONNECTIONS / OTHER



GVM5

Straight Fittings - Quick Connect Style









WVM5

Angled Fittings - Quick Connect Style



Plug-in connector Angled Cable 5m - Socket M8



| | ► Technical data |
|---|------------------|
| Order no. | CRR63N-A |
| Connecting flange according EN ISO 9409-1 | TK 63 |
| Z-axis deviation [mm] | 15 |
| Repetition accuracy axial +/- [mm] | 0.01 |
| Axial response sensitivity [mm] | 0.5 |
| Horizontal deviation +/- [°] | 13.0 |
| Repetition accuracy Radial +/- [min] | 4 |
| Radial response sensitivity [°] | 1.5 |
| Z-axis rotation [°] | 22 |
| Repetition accuracy rotatory +/- [min] | 4 |
| Response sensitivity rotatory [°] | 1 |
| Operating pressure [bar] | 0.5 6 |
| Nominal operating pressure [bar] | 6 |
| Operating temperature [°C] | 5 +80 |
| Air volume per cycle [cm³] | 82.80 |
| Moment of inertia around the Z-axis [kgcm²] | 21.30 |
| Weight [kg] | 1.8 |

