
2-JAW PARALLEL GRIPPERS **SERIES GP200**

▶ PRODUCT ADVANTAGES



"The variable"

Smooth stroke configuration

An adjusting screw allows you to adjust the stroke to your specific application

Proven technology

We have more than 20 years of proven reliability, which ensures uninterrupted production for you

Dirt protection

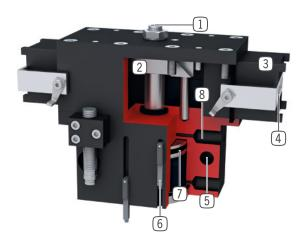
Using the scrapers on the guides, you can reliably use the gripper even under the harshest conditions

> SERIES CHARACTERISTICS

Installation size	Version			
GP2XX		-99	S	S-99
Spring closing C	•		•	
High-strength S			•	•
10 million maintenance-free cycles (max.)	•	•	•	•
+ W Inductive sensor	•	•	•	•
+ Magnetic field sensor	•	•	•	•
Purged air	•	•	•	•
IP 40 IP40	•	•	•	•



BENEFITS IN DETAIL



1 Stroke adjustment

- infinitely adjustable in "open" movement
- adjusting screw in delivery

2 Wedge hook mechanism

- synchronized the movement of the gripper jaws
- high force transfer

(3) Square guide

- high forces and moments capacity

4 Gripper jaw

- individual gripper finger mounting

5 Mounting and positioning

- mounting possible from several sides for versatile positioning

6 Sensing slot

- mounting and positioning of magnetic field sensors

7 Drive

- double-acting pneumatic cylinder

8 Energy supply

- possible from several sides

TECHNICAL DATA

	Stroke per jaw	Gripping force	Weight	IP class
Installation size	[mm]	[N]	[kg]	
GP224	6 - 12	170 - 335	0,33	IP40
GP240	8 - 20	510 - 1290	1,2	IP40
GP260	10 - 30	800 - 2480	2,9	IP40
GP280	15 - 40	1690 - 4500	8,3	IP40

► FURTHER INFORMATION IS AVAILABLE ONLINE



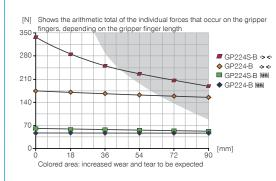
All information just a click away at: www.zimmer-group.com. Find data, illustrations, 3D models and operating instructions for your installation size using the order number for your desired product. Quick, clear and always up-to-date.

2-JAW PARALLEL GRIPPERS **INSTALLATION SIZE GP224**

PRODUCT SPECIFICATIONS



Gripping force diagram



Forces and moments

Displays static forces and moments that can also have an effect, besides the gripping force.



Mr [Nm]	8
Mx [Nm]	15
My [Nm]	8
Fa [N]	250

► INCLUDED IN DELIVERY



2 [piece] Mounting block KB8K

RECOMMENDED ACCESSORIES



ENERGY SUPPLY



SENSORS



GVM5

Straight Fittings - Quick Connect Style



MFS02-S-KHC-P1-PNP

Magnetic field sensor straight, cable 0.3 m - M8 connector





WVM5

Angled Fittings - Quick Connect Style



MFS01-S-KHC-P2-PNP

2-point sensor angled, cable 0.3 m - M8 connector





DEV04

Quick Exhaust Valve



MFS02-S-KHC-P2-PNP

2-point sensor straight, cable 0.3 m - M8 connector





DSV1-8E

Pressure safety valve with quick exhaust



MFS02-S-KHC-IL

CONNECTIONS / OTHER

Position sensor straight, cable 0.3 m - connector





SENSORS



NJ8-E2S

Inductive proximity switch - Connector M8



KAG500

Plug-in connector Straight Cable 5m - Socket M8





MFS01-S-KHC-P1-PNP

Magnetic field sensor angled, cable 0.3 m - M8 connector





ZE15H7X4

Centering Disc

	Technical data			
Order no.	GP224-B	GP224-B-99	GP224S-B	GP224S-B-99
Stroke per jaw [mm]	12	12	6	6
Gripping force in closing [N]	170	160	335	335
Gripping force in opening [N]		160		335
Gripping force secured by spring min. [N]	10		35	
Closing time [s]	0.06	0.04	0.06	0.04
Opening time [s]	0.06	0.04	0.06	0.04
Repetition accuracy +/- [mm]	0.05	0.05	0.05	0.05
Operating pressure min. [bar]	5	3	5	3
Operating pressure max. [bar]	8	8	8	8
Nominal operating pressure [bar]	6	6	6	6
Operating temperature min. [°C]	+5	+5	+5	+5
Operating temperature max. [°C]	+80	+80	+80	+80
Air volume per cycle [cm³]	12	12	12	12
Protection to IEC 60529	IP40	IP40	IP40	IP40
Weight [kg]	0.44	0.46	0.44	0.46

