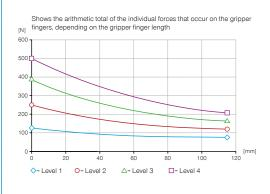
# 2-JAW PARALLEL GRIPPERS LWR50L-23-00004-A

## PRODUCT SPECIFICATIONS

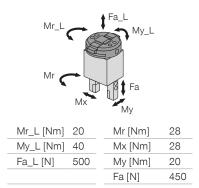


### Gripping force diagram

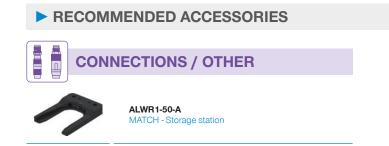


#### Forces and moments

Shows static forces and moments



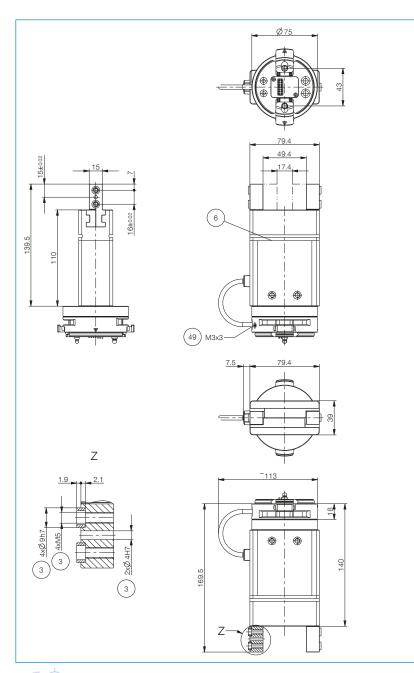
	Technical data
Order no.	LWR50L-23-00004-A
General data	
Control	IO-Link
Operating temperature [°C]	5 +60
Protection to IEC 60529	IP40
Weight [kg]	1.4
Tool changer specific data	
Electrical energy transfer	integrated
Locking stroke [mm]	1
Repetition accuracy in X, Y [mm]	0.05
Repetition accuracy in Z [mm]	0.05
Tightening force [N]	50
Release force [N]	0
Offset at coupling max. in X,Y [mm]	1.0
Gripper specific data	
Suitable for series	LWR50F-xx-03/04/05
Positionable	Yes
Integrated position sensing	Using process data
Cable management	external
Type of drive	electrical
Stroke per jaw [mm]	16
Gripping force safety device	mechanical
Gripping force in closing (adjustable) max. [N]	500
Gripping force in opening (adjustable) max. [N]	500
Closing time [s]	0.30
Opening time [s]	0.30
Control time [s]	0.055
Dead weight of mounted gripper finger max. [kg]	2.1
Length of the gripper fingers max. [mm]	120
Repetition accuracy +/- [mm]	0.02
Voltage [V]	24
Current consumption max. [A]	2
Minimum positioning path per jaw [mm]	0.5
LABS-compliant	Yes
RoHS compliant	Yes



## RECOMMENDED ACCESSORY STORAGE STATION



NJ5-E2SK-01 Inductive Proximity Switch Cable 0,3 m - Connector M8



③ Fixing for gripper finger
⑥ Integrated slot for magnetic field sensor
④ Ground