POWERSTOP INDUSTRIAL SHOCK ABSORBER

ACCESSORIES

STOP SLEEVE | PAH



Available for M4-M36

It is advisable to use a stop sleeve for optimal damping stroke adjustment. In this process, the end stop and the damping stroke can be adjusted individually by screwing the sleeve on the shock absorber external thread using the additional lock nut.

It is advisable to start by setting the ideal utilization of the damper by reducing the damping stroke. The end stop can subsequently be set using the position of the damper in the mounting piece.

The stop sleeve works either with or without a steel and plastic head, but not in conjunction with the bellow. The stop sleeve, including the additional lock nut contained in the scope of delivery, is made of stainless steel.

SENSOR STOP SLEEVE | PSH



Available for M8-M33 (with the exception of M16, M22 and M27)

In addition to the stop sleeve features, the sensor stop sleeve features inductive sensor with highly compact integration for sensing the end position of the set damping stroke. Using the sensor stop sleeve requires the use of an industrial shock absorber with a steel or plastic head (excluding the bellow).

Inductive sensor, PNP (NC), 2 m PUR cable, IP67 degree of protection.

See separate data sheet for additional information.

SIDE LOAD ADAPTER | PBV



Available for M8-M36 for normal and long stroke

If the industrial shock absorber is actuated with a higher angle of impact than the permissible misalignment of 2°, then a side load adapter must be provided. This increases the permissible angle of impact to 30°, which is especially advantageous for rotative applications. The side load adapter can only be used in combination with an industrial shock absorber without a head. Here, the damper can alternatively be screwed on using the external thread of the side load adapter.

Consisting of a piston rod and housing made of stainless steel, the side load adapter is available in two protection configurations.

Protection: no protection in a clean environment **Protection: Wiper** Against liquids and oil **Protection: Felt ring** Against dust and chips

CLAMPING FLANGE SCREWED ON ORTHOGONALLY | PKS



Available for M8-M36

You can use a clamping flange made of nickel-plated steel to connect the shock absorber to the structure more easily. After being fully screwed in, the shock absorber is clamped tightly to the clamping flange by screwing at a right angle to the shock absorber and fastened to the structure, which makes the locknut unnecessary.

CLAMPING FLANGE SCREWED PARALLEL | PKP



Available for M8-M36

You can use a clamping flange made of nickel-plated steel to connect the shock absorber to the structure more easily. After being fully screwed in, the shock absorber is clamped tightly to the clamping flange by screwing in the screwing direction of the shock absorber and fastened to the structure, which makes the locknut unnecessary.

LOCKNUT | PVM



Available for M4-M36

A nut made of stainless steel is supplied for each industrial shock absorber. When installing in a drilled hole with no threading, an additional nut for attachment on both sides can be ordered at the same time.

PRESSURE CHAMBER SEAL | PDD



Available for M4-M36

If the industrial shock absorber is being used within a pressure chamber, for instance in a pneumatic cylinder or a swivel unit, then a pressure chamber seal is required for sealing the outer contour of the shock absorber. For ideal sealing, the seal must make full-surface contact on both sides. The seal itself is made of NBR, which is applied to corrosion-protected galvanised steel for stabilization purposes.

INDUSTRIAL SHOCK ABSORBERS POWERSTOP THREAD M14X1.5

► SERIES

PowerStop*





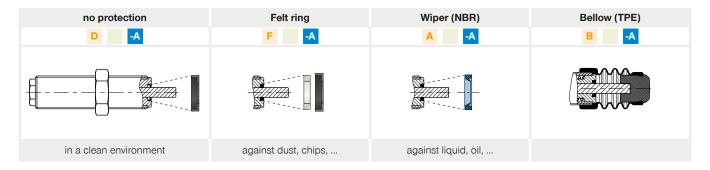


•	Material	Stainless steel		Organic oil (biodegradable)	HEES
•	Permitted temperature range	-10 +70 [°C]		- H1-certified	Yes
•	Angle of Impact max.	2 [°]		- PWIS-free	Yes
•	Max. force at fixed stop	3.5 [kN]	•	RoHS compliant - REACH compliant	Yes
•	Lock nut tightening torque		•	Max. absolute pressure	
	- Standard energy	15 [Nm]		- Standard energy	1 [bar]
	- High Energy	20 [Nm]		- High Energy	10 [bar]
	- Adjustable Energy	20 [Nm]		- Adjustable Energy	10 [bar]

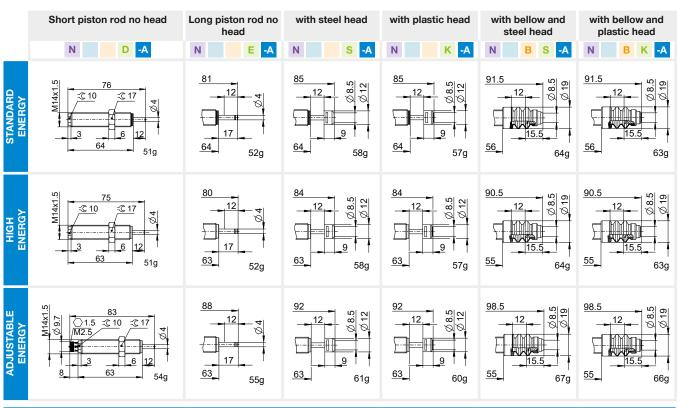
► TECHNICAL DATA

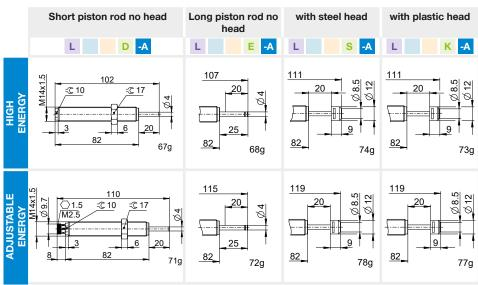
				ant	Stroke	gree	Impact	volocity	E	nergy absor	ption max.	<u>_</u>		Reset			×									
	Design	Series	Thread	Stroke variant	Stroke	Hardness degree	Impact velocity		Continuous	operation	Emergency stop operation	Protection	Fo	rce	Time	Head	Integrated Fix stop	Version								
	De	Se	를	oke	max.	dnes	min.	max.	per stroke	per hour	per stroke	rote	min.	max.	max.	¥	tegra st	Ver								
				Sti	[mm]	Har	[m/s]	[m/s]	[J]	[J/h]	[J]	-	[N]	[N]	[\$]		<u>=</u>									
Q						H	0,1	1,2	20	50.000	20	D	3	6	0,3	D	Х									
ARI 3GY	SE 14X15	4.0	M	0,8	2,2	20	50.000	20	F	3	6	0,3	E	-												
TANG		S	4 4	N	12	S	1,8	3,5	20	50.000	20	Ā	3	6	0,3	s	Х	-A								
o)						w	3,0	5,0	20	50.000	20	В	3	15	0,3	K	Χ									
						н	0,1	1,2	34	50.000	42	D	7	11	0,3	D	Х									
₹ S			15			M	0,8	2,2	32	50.000	38	F	7	11	0,3	Ē	-									
HIGH	a	뿦	14X15	N	12	S	1,8	3,5	30	50.000	34	Ā	7	11	0,3	s	Х	-A								
																	w	3,0	5,0	28	50.000	30	B	7	20	0,3
ш													D	7	11	0,3	D	Χ								
'ABL			15									F	7	11	0,3	Ē	-									
ADJUSTABLE ENERGY	<u> </u>	AE	14X15	N	12	Н	0,1	5,0	34	50.000	34	Ā	7	11	0,3	S	Х	-A								
AD												- B	7	20	0,3	- K	Х									
						н	0,1	1,2	34	50.000	42	D	7	11	0,4	D	Х									
± ξ			5			- M	0,8	2,2	32	50.000	38	-				Ē	-									
HIGH ENERGY	<u> </u>	뿦	14X15	L	20) - S	1,8	3,5	30	50.000	34	F	7	11	0,4	S	Х	-A								
_						w	3,0	5,0	28	50.000 30	30	Α	7	11	0,4	- K	Х									
ш	۵	AE			20 F	20 H							D	7	11	0,4	D	Х								
ABL GY			2								-				Ē	-										
ADJUSTABLE ENERGY			14X15	L			0,1	0,1 5,0	34	50.000	34	F	7	11	0,4	- S	x -A	-A								
AP																A	7	11	0,4	- K	X					

► PROTECTION



► TECHNICAL DRAWINGS







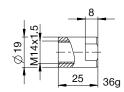
INDUSTRIAL SHOCK ABSORBERS POWERSTOP THREAD M14X1.5

► ACCESSORIES

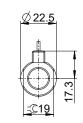
D	O de la constantina	Accession	D
Pos.	Order no.	Accessories	Remarks
1	PAH14X15-A	Stop sleeve	Including 1x PVM14X15-A. Industrial shock absorber with bellow excluded.
2	PSH14X15-B	Sensor stop sleeve	Including 1x PVM14x15-A. Sensing only possible via industrial shock absorbers with steel or plastic head. Industrial shock absorber with bellow excluded. Inductive sensor, PNP (NC), 2 m PUR cable, IP67 degree of protection. See separate data sheet for additional information.
3	PBV14X15ND-A	Side load adapter standard stroke Protection: no protection	Impact angle max. 30°. Can only be used in combination with industrial shock absorber without protection and without the Short piston rod no head variant. Lock nut PVM20X15-A suitable for external thread of the side load adapter.
4	PBV14X15NF-A	Side load adapter standard stroke Protection: felt ring (felt)	Impact angle max. 30°. Can only be used in combination with industrial shock absorber without protection and without the Short piston rod no head variant. Lock nut PVM20X15-A suitable for external thread of the side load adapter.
5	PBV14X15NA-A	Side load adapter standard stroke Protection: wiper (NBR)	Impact angle max. 30°. Can only be used in combination with industrial shock absorber without protection and without the Short piston rod no head variant. Lock nut PVM20X15-A suitable for external thread of the side load adapter.
6	PBV14X15LD-A	Side load adapter long stroke Protection: no protection	Impact angle max. 30°. Can only be used in combination with industrial shock absorber without protection and without the Short piston rod no head variant. Lock nut PVM20X15-A suitable for external thread of the side load adapter.
7	PBV14X15LF-A	Side load adapter long stroke Protection: felt ring (felt)	Impact angle max. 30°. Can only be used in combination with industrial shock absorber without protection and without the Short piston rod no head variant. Lock nut PVM20X15-A suitable for external thread of the side load adapter.
8	PBV14X15LA-A	Side load adapter long stroke Protection: wiper (NBR)	Impact angle max. 30°. Can only be used in combination with industrial shock absorber without protection and without the Short piston rod no head variant. Lock nut PVM20X15-A suitable for external thread of the side load adapter.
9	PKS14X15-A	Clamping flange orthogonal screwed	Tightening torque of the screws max. 5 Nm.
10	PKP14X15-A	Clamping flange screwed in parallel	Tightening torque of the screws max. 3 Nm.
(11)	PVM14X15-A	Stainless steel locknut	Included with the industrial shock absorber.
(12)	PDD14X15-A	Pressure chamber seal	Recommended fixation with PVM14X15-A. Seal must be in full contact on both sides.

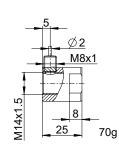






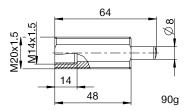






345

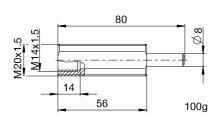




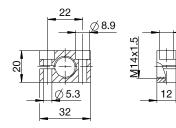
33g

678

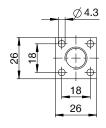


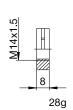


9



10



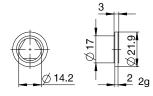


11





12



► CLASSIFICATION P HE 14X15 L H A K -A Design P Industrial shock absorbers PowerStop Series ME Mini Energy SE Standard Energy **HE** High Energy AE Adjustable Energy Thread 14 Thread nominal diameter 15 Thread pitch (factor 10) Stroke variant N Standard stroke L Long stroke Hardness degree H Hard (0.1 - 1.2 m/s; Adjustable Energy: 0.1 - 5 m/s) M Medium (0.8 - 2.2 m/s) S Soft (1.8 - 3.5 m/s) W Supersoft (3 - 5 m/s) Protection D no protection F Felt ring A Wiper (NBR) B Bellow (TPE) Head D Short piston rod no head E Long piston rod no head s with steel head K with plastic head Version -A Versioning from a to z